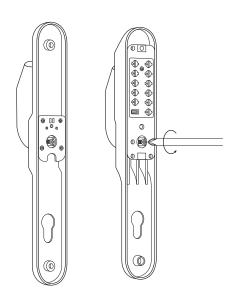
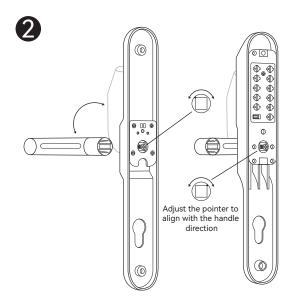


Door lock installation

Mechanical Combination lock Instructions



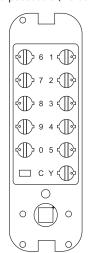




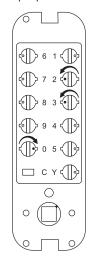
Adjust the handle direction according to the door opening direction



No passcode (Default)

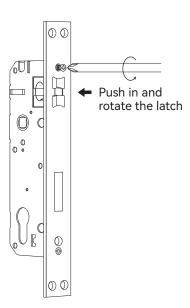


Example passcode: 023



Set passcode





(Optional) Switch the latch according to door opening direction.



Door lock installation

Mechanical Combination lock Instructions

